





The most environmentally friendly products are those that endure — which is why since our founding in 2000, MYSTERY RANCH has been committed to protecting the environment. Minimizing poly bagging and incorporating recycled and recyclable materials in our packaging program was a start, and in 2022 we took it one step further by incorporating recycled fabrics into our packs. For spring 2023, the COULEE SERIES incorporates 100% recycled nylon: MIPAN Regen Robic.

MIPAN Regen Robic is the first recycled high-tenacity nylon made from 100% reclaimed waste (pre-consumer), developed for eco-conscious enthusiasts who rely on their gear wherever the adventure takes them.

Recycled. Robust. Resilient.

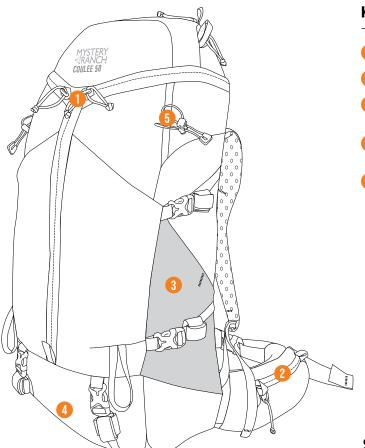


NEW

NEW

COULEE 50

For those who take on life with a "go big or go home" mindset, the new-generation **COULEE 50** is ready to help you gear up for your next mountain mission.



KEY FEATURES:

- 3-ZIP access allows for easy, rapid access to the interior
- Removable pocketed waist belt
- Side stretch-woven pockets on the exterior for easy water bottle access
- Sleeping bag compartment with U-Shaped opening for easy stow and accessibility
- Attach loops on the body panel
- Lightweight Trail yoke that micro-adjusts to the torso length
- Cushioned lumbar support for optimal comfort

SPECS:

MEN'S

1.8 kg (4 lbs)

50 L (3051 cu-in)

S M L XL



1.8 kg (4 lbs) 50 L (3051 cu-in)

XS S M L

COULEE 40

For those motivated most by authentic encounters with nature, the sustainably made COULEE 40 offers just the right amount of space for bold day hikes and minimalist overnighters.

KEY FEATURES:

3-ZIP access allows for easy, rapid access to the interior

New Product

- Removable pocketed waistbelt
- Side stretch-woven pockets on the exterior for easy water bottle access
- Sleeping bag compartment with U-Shaped opening for easy stow and accessibility
- Attach loops on the body panel
- Cushioned lumbar support for optimal comfort
- · Lightweight Trail yoke that micro-adjusts to the torso length

SPECS:

MEN'S

Weight: 1.7 kg (3.8 lbs)

40 L (2441 cu-in))

S M L XL

WOMEN'S

1.7 kg (3.8 lbs)

40 L (2441 cu-in) XS S M L











Women's

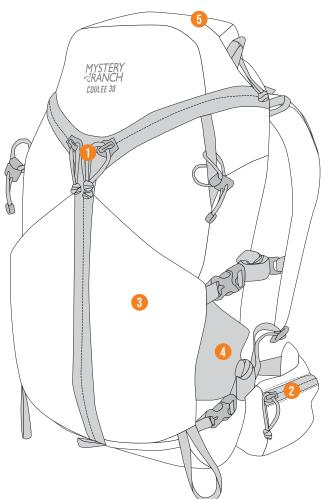
Women's

22

NEW

COULEE 30

The COULEE 30 offers enough heft and versatility to tackle day trips of all kinds, whether it's a hike up a local peak or an outing to your favorite park.



KEY FEATURES:

- 3-ZIP access allows for easy, rapid access to the interior
- Pocketed waist belt offering extra storage and easy access to
- Back pockets with stretch-woven sides can accommodate light layers
- Side stretch-woven pockets on the exterior for easy water bottle access
- Top zippered lid compartment for storing small essentials, phone, or camera
- Attach loops inside on the body panel for the MYSTERY RANCH SMALL QUICK ATTACH ZOID BAG or other accessory carry
- Lightweight Trail yoke that micro-adjusts to the torso length

SPECS:

MEN'S

1.2 kg (2.7 lbs)

30 L (1770 cu-in)

S/M L/XL

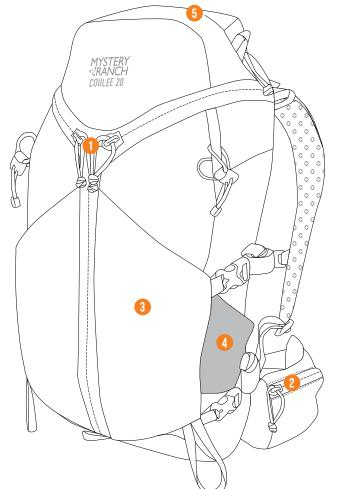


1.2 kg (2.7 lbs) 30 L (1770 cu-in)

XS/S M/L

COULEE 20

A sustainably made pack for light and fast adventures, the COULEE 20 is equally adept at blitzing up a peak or exploring your favorite trail or swimming hole.



KEY FEATURES:

- 3-ZIP access allows for easy, rapid access to the interior
- Pocketed waist belt offering extra storage and easy access to
- Back pockets with stretch-woven sides can accommodate light layers
- Side stretch-woven pockets on the exterior for easy water bottle access
- Top zippered lid compartment for storing small essentials, phone, or camera
- Attach loops inside on the body panel for the MYSTERY RANCH SMALL QUICK ATTACH ZOID BAG or other accessory carry
- · Lightweight Trail yoke that micro-adjusts to the torso length

SPECS:

MEN'S

1.2 kg (2.6 lbs)

20 L (1221 cu-in)

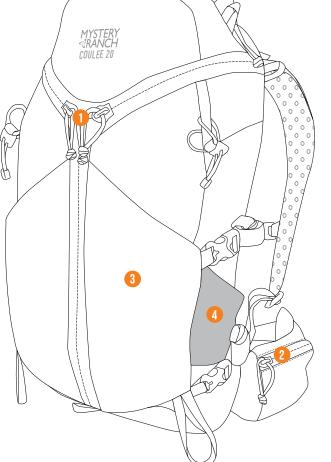
S/M L/XL

WOMEN'S

1.2 kg (2.6 lbs)

20 L (1221 cu-in) XS/S M/L





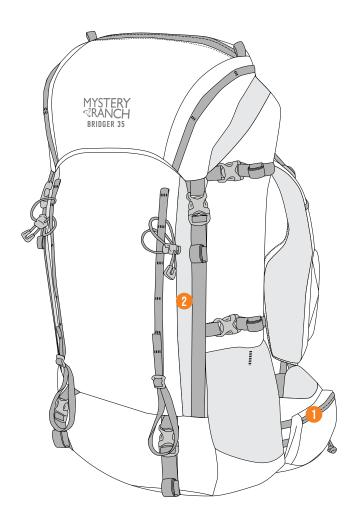


HIKING PACKS - 25



BRIDGER 35

Built for grueling in-and-outs or minimalist overnighters, the BRIDGER 35 marries comfort and functionality to answer every challenge your weekend mission throws your way.



KEY FEATURES:

- Breathable Endurance Yoke and slim Endurance Wrap belt with ample pockets for quick access to water bottle or snacks
- Double zippered access for easy and fast opening to main bag
- Attach loops on the body panel for MYSTERY RANCH QUICK ATTACH ZOID BAGS or other accessory carry
- Spring steel wire frame
- Two small dump pockets, one on each interior side of the bag for extra storage

SPECS:

MEN'S

1.7 kg (3.7 lbs)

35 L (2136 cu-in)

S M L XL



Mineral Gray

26





Women's

WOMEN'S

1.7 kg (3.7 lbs)

35 L (2136 cu-in) XS S M L

BRIDGER 45

Whether you're packing for a sunrise-to-sunset day hike or making a weekend getaway into the wilderness, the BRIDGER 45 was built to exceed your mission needs.



KEY FEATURES:

- Breathable Endurance Yoke and slim Endurance Wrap belt with ample pockets for quick access to water bottle or snacks
- Removable lid that converts to a crossbody, sling-style bag for quick and close adventures
- Full-bag length, double zippered access for easy and fast opening to main bag
- Speed Zip™ sleeping bag compartment with removable divider
- Attach loops on the body panel for MYSTERY RANCH QUICK ATTACH ZOID BAGS or other accessory carry
- Spring steel wire frame
- Two small dump pockets, one on each interior side of the bag for extra storage

SPECS:

MEN'S

Weight: 2 kg (4.4 lbs)

45 L (2746 cu-in)

S M L XL

Weight: 2 kg (4.4 lbs)

45 L (2746 cu-in) XS S M L

HIKING PACKS - 27

Mineral Grav

Men's

Grab exactly what you need, exactly when you need it

Finding exactly what you need exactly when you need it is the name of the game for the QUICK ATTACH ZOID BAG. A top choice for stowing first aid kits, pocket knives, and other small items, the newest generation of this backcountry asset is made with a TPU window so you can see what's inside before you even start to reach for it. A locking gatekeeper system makes the QUICK ATTACH ZOID BAG compatible with most MYSTERY RANCH hiking packs and ensures secure attachment while allowing for fast and easy removal in high-pressure situations.



Above: size medium for vertical use – 3L

Quick Attach Zoid Bag



Above: size small for horizontal use – 1.5L



Super Fly Pack Cover

A two-in-one cover for a premium waterproof experience

For those who don't like risking their luck when there's a chance of rain in the forecast, the two-in-one SUPER FLY PACK COVER offers a premium waterproofing experience. We engineered this cover with taped seams, 2.5x Nylon fabric (still breathable), and a built-in adjustable hood to keep both your pack and your noggin dry during misty mornings or when rainstorms blow in out of nowhere. With the SUPER FLY PACK COVER on hand, you can venture out into the backcountry with one less thing to worry about when the skies start to get dark.

Large: Fits 60L to 105L packs Medium: Fits 40L to 60L packs Small: Fits 20L to 40L packs





Wingman Multi-Pocket

This versatile accessory teams up with your backpack to elevate your organization game, mounting on shoulder straps and offering storage that's sized just right for the small, easy-to-lose stuff.

Durable stretch front pocket fits most water bottles | Zippered pocket offers a secure spot for your phone, map, keys, sunglasses, etc | Easily attaches to most backpack shoulder straps | Elastic cord paired with cordlock allows for one-handed access while locking the bottle in place | Additional accessory strap allows you to convert your WINGMAN into a hip pack or over-the- shoulder sling bag.



Wingman AFP

This versatile pocket attaches to almost any backpack to keep accessories close at hand when you need to snap a photo or queue your peakbagging playlist.



Wingman Hydro

The WINGMAN HYDRO meets your outdoor libation needs - ranging from keeping extra H20 on hand for long in-and-outers to holstering a cold one during a relaxed afternoon of fishing.